

Arkansas Rural Connect Awarded Projects Round 3 - October 2022



The Arkansas State Broadband Office February 9, 2023

Table of Contents

Content	Page
Summary of Awarded Projects	3
Awarded Projects Detail	4
Map of Awarded Projects	5
Ashley	6
Baxter	7
Boone-B	8
Chicot	9
Clark	10
Cleburne-A	11
Columbia	12
Cross	13
Faulkner-B	14
Franklin	15
Garland	16
Hot Spring	17
Jackson	18
Logan-A	19
Logan-B	20
Lonoke	21
Montgomery-A	22
Montgomery-B	23
Pulaski-A	24
Pulaski-B	25
Searcy-B	26
St Francis	27

Count of Awarded Projects 22

Count of Households (HH) per BSLF 19,676

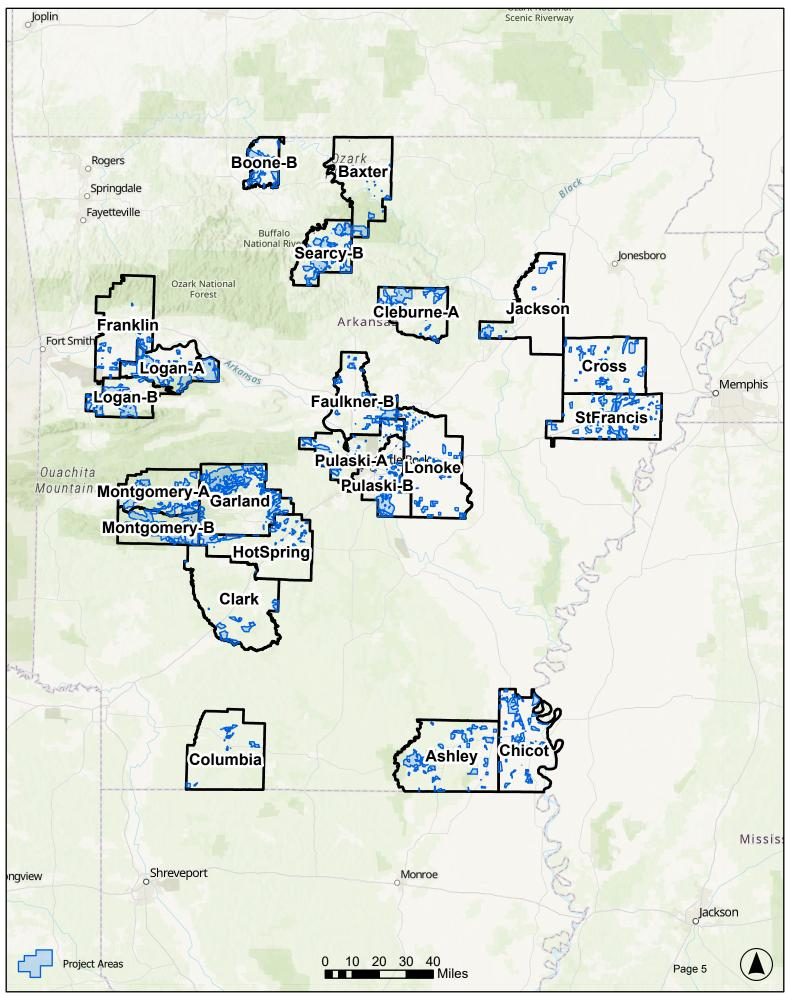
Total Grant Request Amount **\$146,124,911.91**

Average Grant Cost per HH \$7,426.56

Awarded Projects Detail

Project ID	Internet Service Provider	HH per BSLF	Total Cost of Project	Requested Grant Amount	Grant Request Amount %	Grant Cost Per HH
Ashley	CableSouth Media, LLC	1,248	\$10,704,315.16	\$7,921,193.22	74	\$6,347.11
Baxter	NEXT, Powered by NAEC	120	\$2,907,120.00	\$2,151,269.00	74	\$17,927.24
Boone-B	Hometown Internet, LLC	775	\$9,869,876.00	\$7,402,407.00	75	\$9,551.49
Chicot	Ashley-Chicot Electric Cooperative, Inc	364	\$8,828,949.00	\$6,621,712.00	75	\$18,191.52
Clark	South Central Connect, LLC	111	\$2,236,182.55	\$1,677,136.16	75	\$15,109.33
Cleburne-A	Connect2First Internet	807	\$7,785,780.60	\$4,593,610.56	59	\$5,692.21
Columbia	Walnut Hill Telephone Company	494	\$5,441,674.08	\$4,081,255.56	75	\$8,261.65
Cross	Comcast Cable Communications, LLC	534	\$7,493,181.85	\$5,230,990.25	70	\$9,795.86
Faulkner-B	Comcast Cable Communications, LLC	1,645	\$14,125,034.99	\$7,717,919.12	55	\$4,691.74
Franklin	Wave Rural Connect, LLC	598	\$8,766,044.00	\$4,756,000.00	54	\$7,953.18
Garland	South Central Connect, LLC	1,718	\$15,338,684.50	\$11,504,013.40	75	\$6,696.17
Hot Spring	South Central Connect, LLC/Central Arkansas Telephone Cooperative Inc.	870	\$6,106,282.00	\$4,579,711.50	75	\$5,264.04
Jackson	Farmers Rural Connect, Inc	249	\$3,588,823.50	\$2,691,617.60	75	\$10,809.71
Logan-A	Wave Rural Connect, LLC/CoxCom, LLC	1,714	\$19,643,835.03	\$14,252,451.37	73	\$8,315.32
Logan-B	Wave Rural Connect, LLC	1,702	\$13,957,257.20	\$9,000,000.00	64	\$5,287.90
Lonoke	Connect2First Internet	876	\$14,793,646.10	\$10,947,298.10	74	\$12,496.92
Montgomery-A	Four States Fiber	1,082	\$14,678,882.09	\$11,009,162.57	75	\$10,174.83
Montgomery-B	South Central Connect, LLC	839	\$11,621,606.40	\$8,716,204.80	75	\$10,388.80
Pulaski-A	Comcast Cable Communications, LLC	891	\$7,573,326.99	\$3,884,359.41	51	\$4,359.55
Pulaski-B	Comcast Cable Communications, LLC	1,333	\$5,766,702.78	\$1,574,886.53	27	\$1,181.46
Searcy-B	Petit Jean Electric Cooperative Corp	755	\$8,182,903.16	\$6,137,177.37	75	\$8,128.71
St Francis	Woodruff Electric Cooperative Corporation dba Enlightened	951	\$13,074,737.66	\$9,675,305.90	74	\$10,173.82

Arkansas Rural Connect Broadband Project Areas



Project ID: Ashley

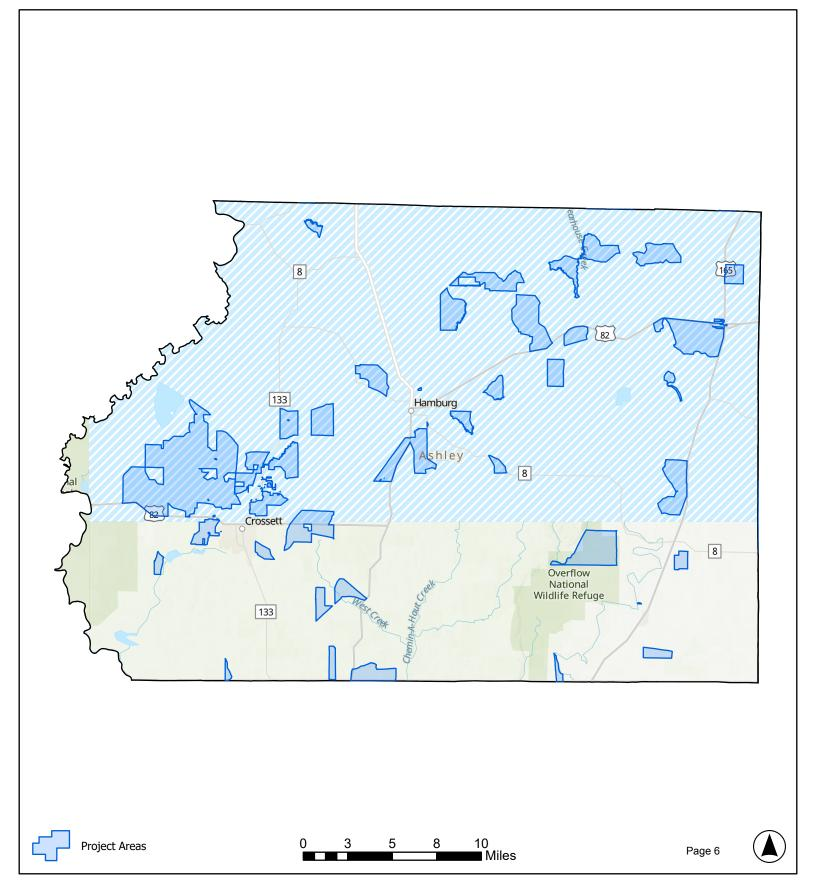
Top Applicant ISP: CableSouth Media, LLC

Total Cost of Project: \$10,704,315.16

Grant Request Amount: \$7,921,193.22

Number of Households: 1,248

Grant Cost per Household: \$6,347.11



Project ID: Baxter

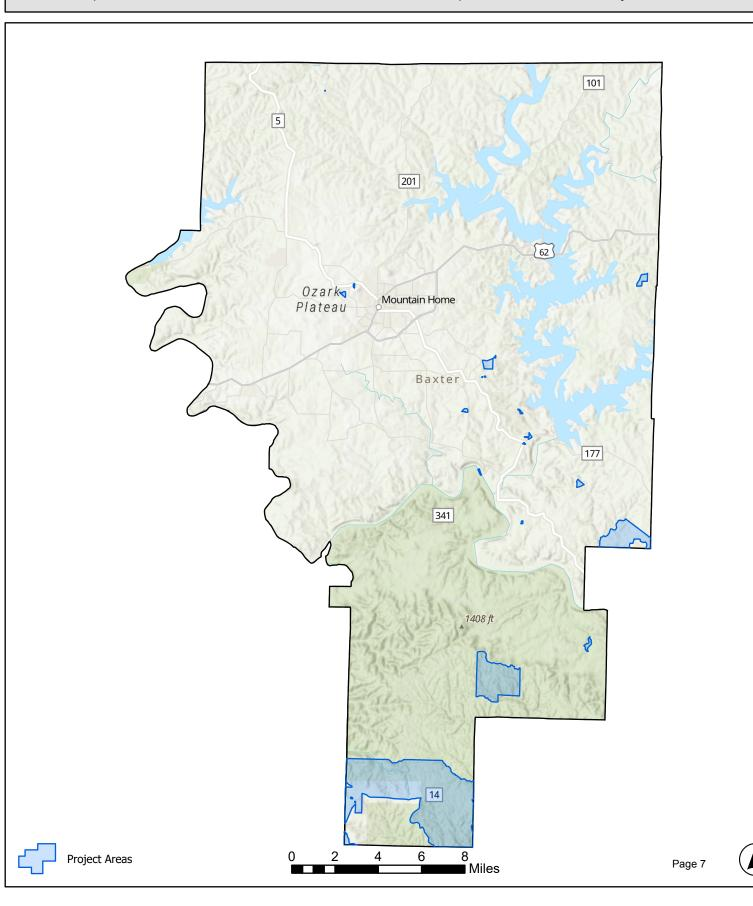
Top Applicant ISP: NEXT, Powered by NAEC

Total Cost of Project: \$2,907,120.00

Grant Request Amount: \$2,151,269.00

Number of Households: 120

Grant Cost per Household: \$17,927.24



Project ID: Boone-B

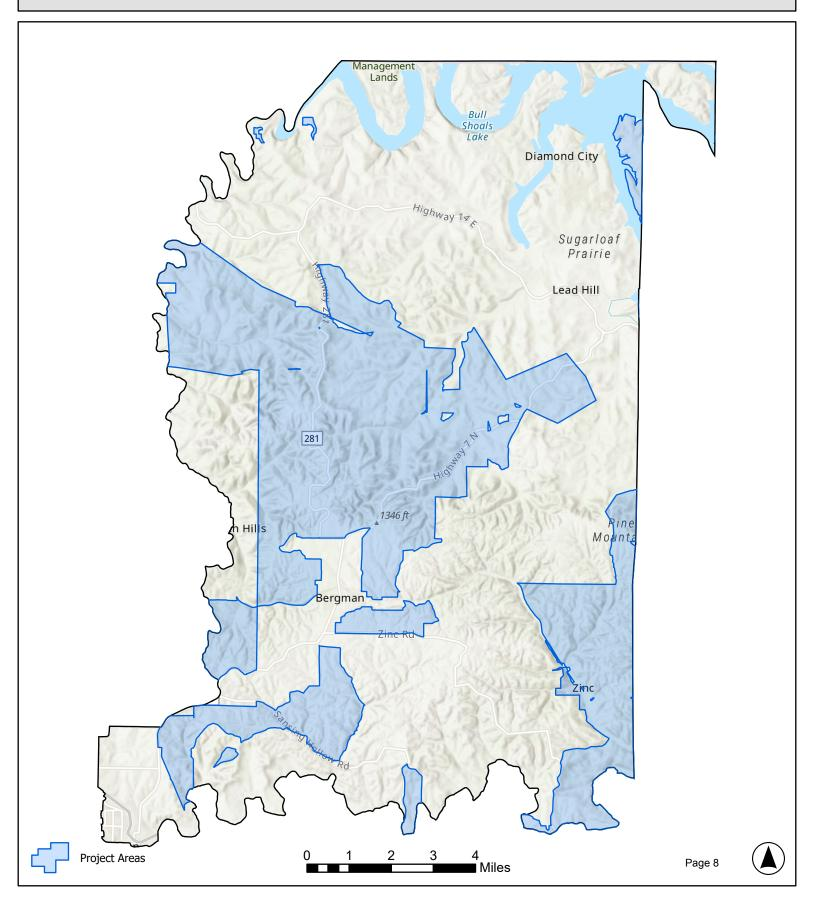
Top Applicant ISP: Hometown Internet, LLC

Total Cost of Project: \$9,869,876.00

Grant Request Amount: \$7,402,407.00

Number of Households: 775

Grant Cost per Household: \$9,551.49



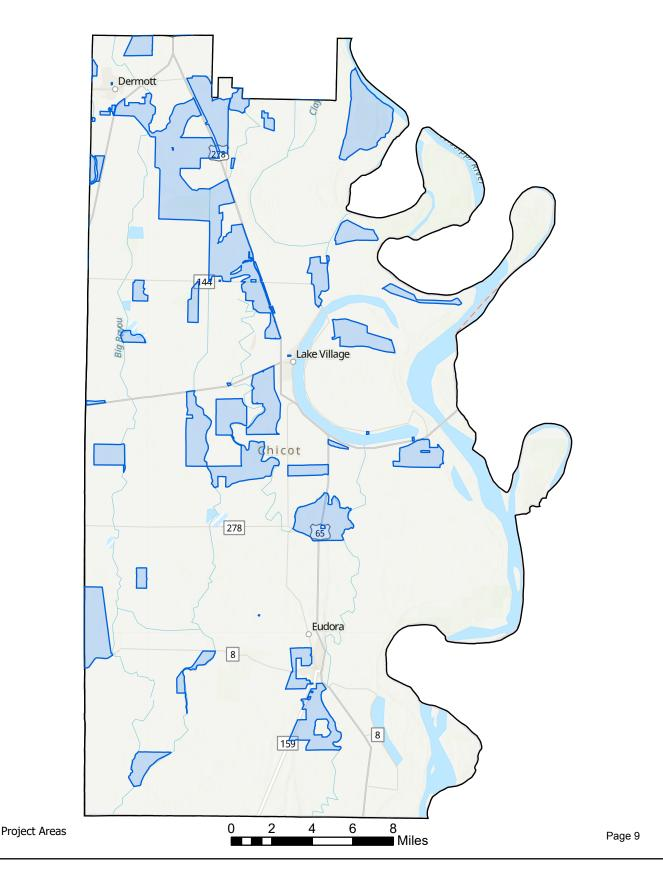
Project ID: Chicot

Top Applicant ISP: Ashley-Chicot Electric Cooperative, Total Cost of Project: \$8,828,949.00 Inc

Number of Households: 364

Grant Request Amount: \$6,621,712.00

Grant Cost per Household: \$18,191.52





Project ID: Clark

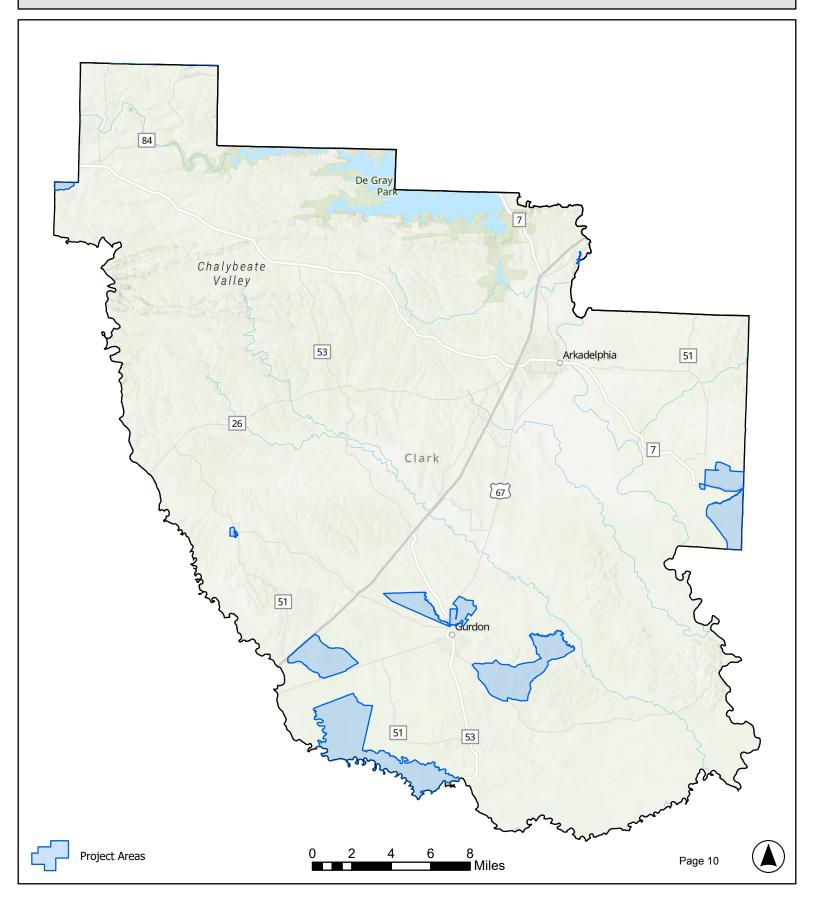
Top Applicant ISP: South Central Connect, LLC

Total Cost of Project: \$2,236,182.55

Number of Households: 111

Grant Request Amount: \$1,677,136.16

Grant Cost per Household: \$15,109.33



Project ID: Cleburne-A

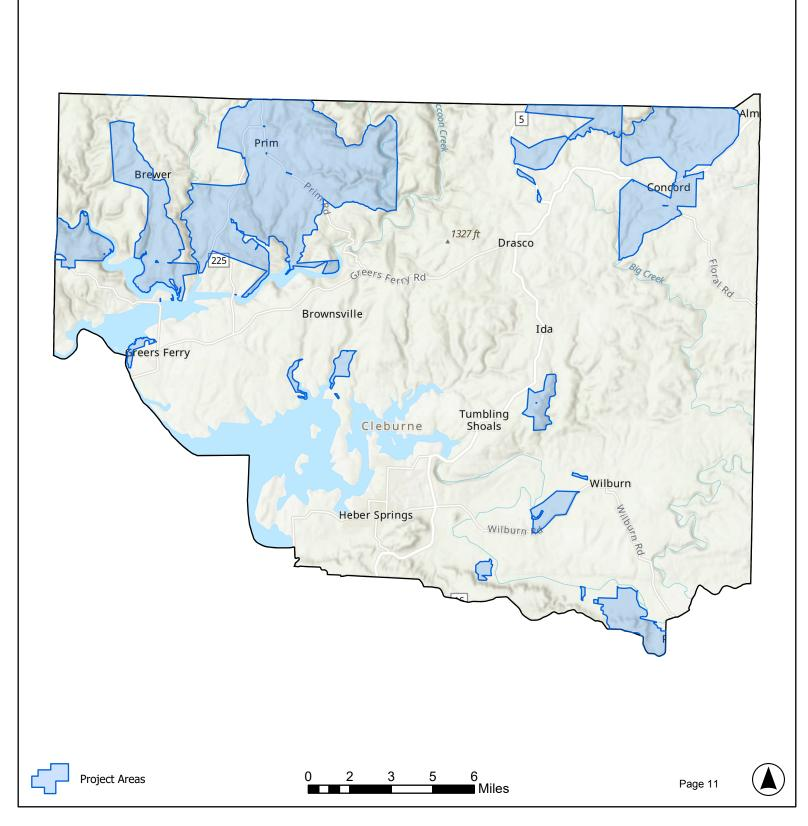
Top Applicant ISP: Connect2First Internet

Total Cost of Project: \$7,785,780.60

Number of Households: 807

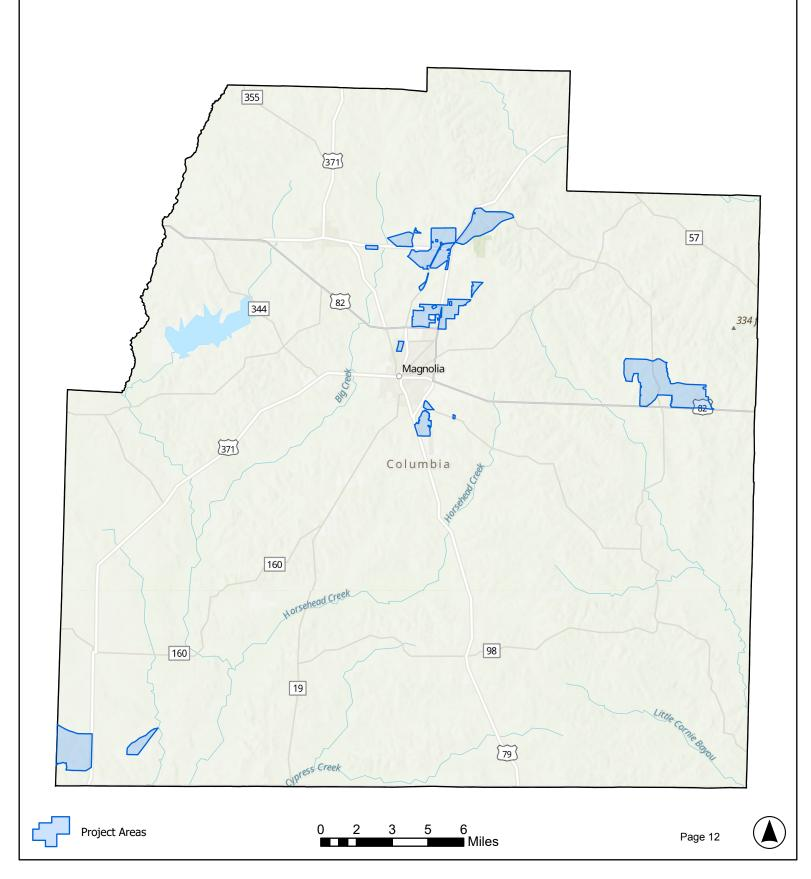
Grant Request Amount: \$4,593,610.56

Grant Cost per Household: \$5,692.21



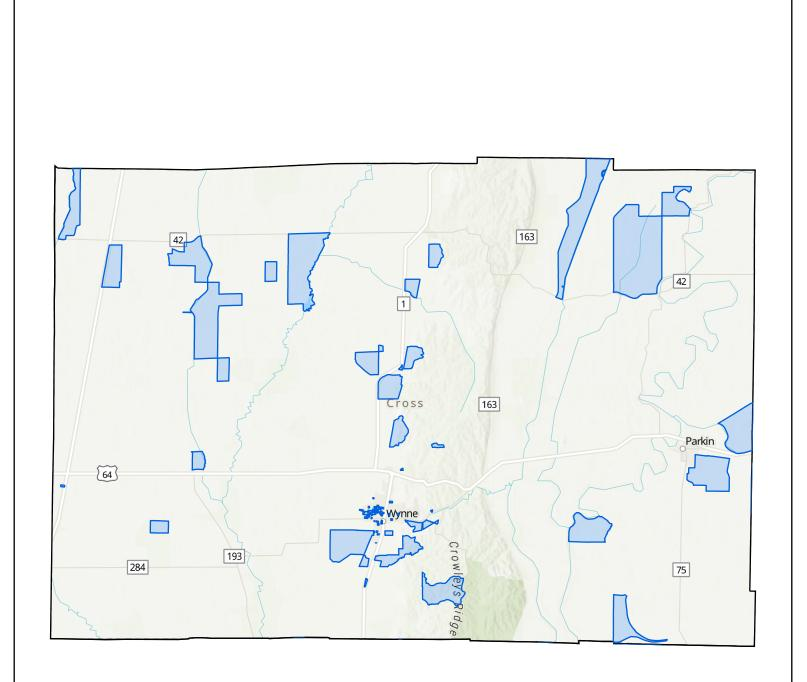
Project ID: Columbia

Top Applicant ISP: Walnut Hill Telephone Company	Total Cost of Project: \$5,441,674.08
Number of Households: 494	Grant Request Amount: \$4,081,255.56
Grant Cost per Household: \$8,261.65	Grant Request Percent of Total Project Cost: 75.00%



Project ID: Cross

Top Applicant ISP: Comcast Cable Communications, LLC	Total Cost of Project: \$7,493,181.85
Number of Households: 534	Grant Request Amount: \$5,230,990.25
Grant Cost per Household: \$9,795.86	Grant Request Percent of Total Project Cost: 69.81%



0 2 4 6 8 Miles



Project ID: Faulkner-B

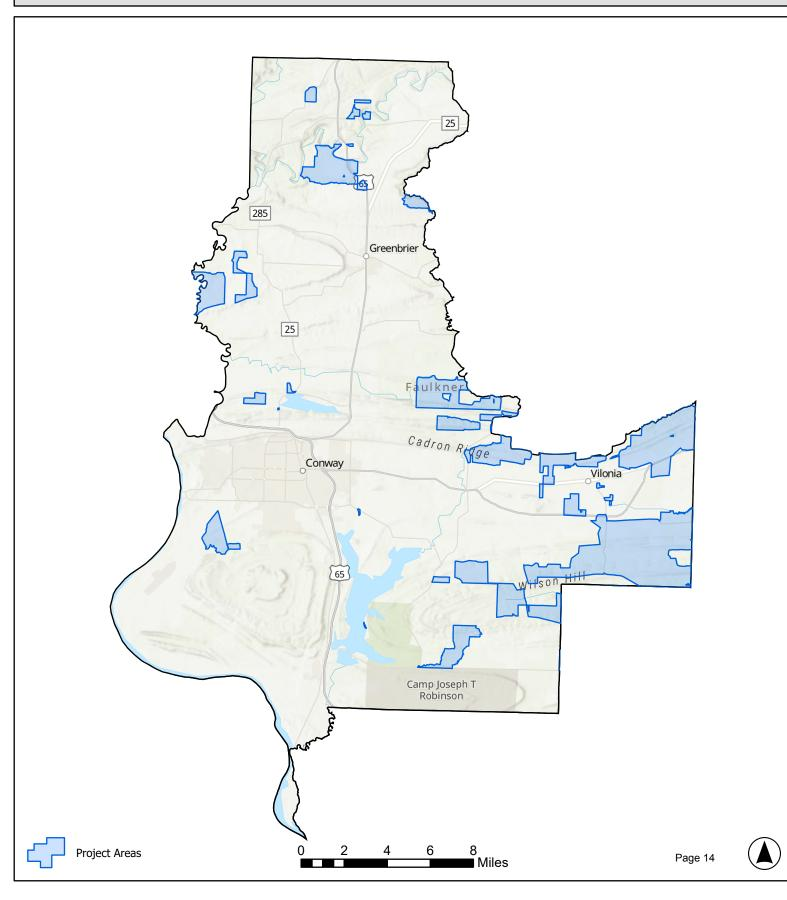
Top Applicant ISP: Comcast Cable Communications, LLC

Total Cost of Project: \$14,125,034.99

Number of Households: 1,645

Grant Request Amount: **\$7,717,919.12**

Grant Cost per Household: \$4,691.74



Project ID: Franklin

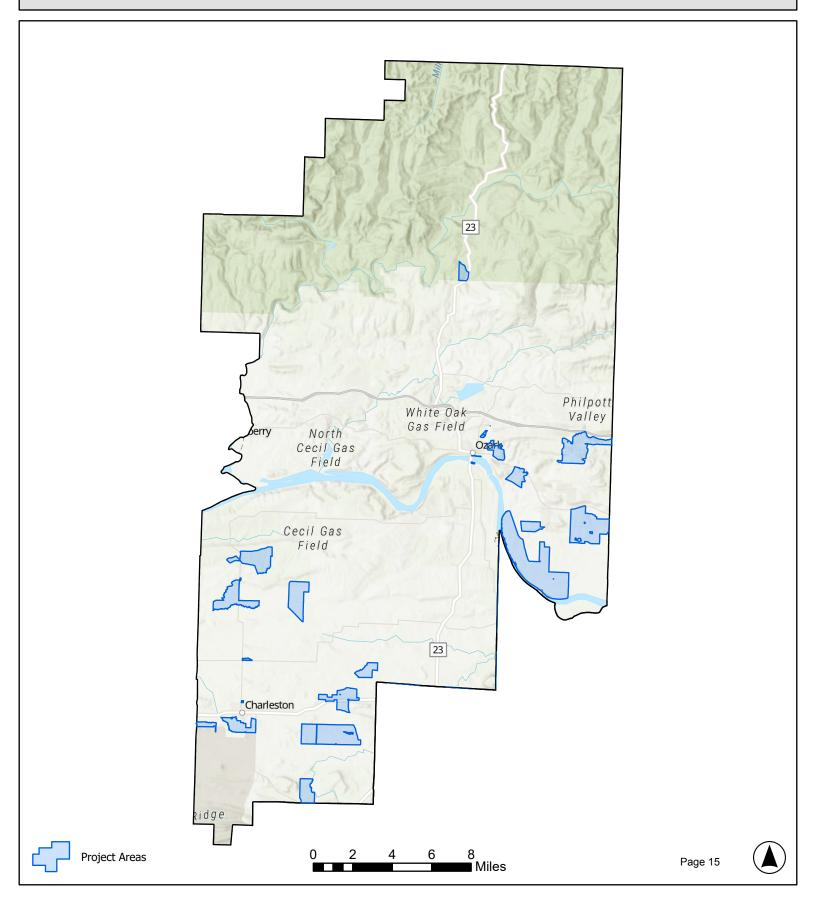
Top Applicant ISP: Wave Rural Connect, LLC

Total Cost of Project: \$8,766,044.00

Grant Request Amount: \$4,756,000.00

Number of Households: 598

Grant Cost per Household: \$7,953.18



Project ID: Garland

Top Applicant ISP: South Central Connect, LLC

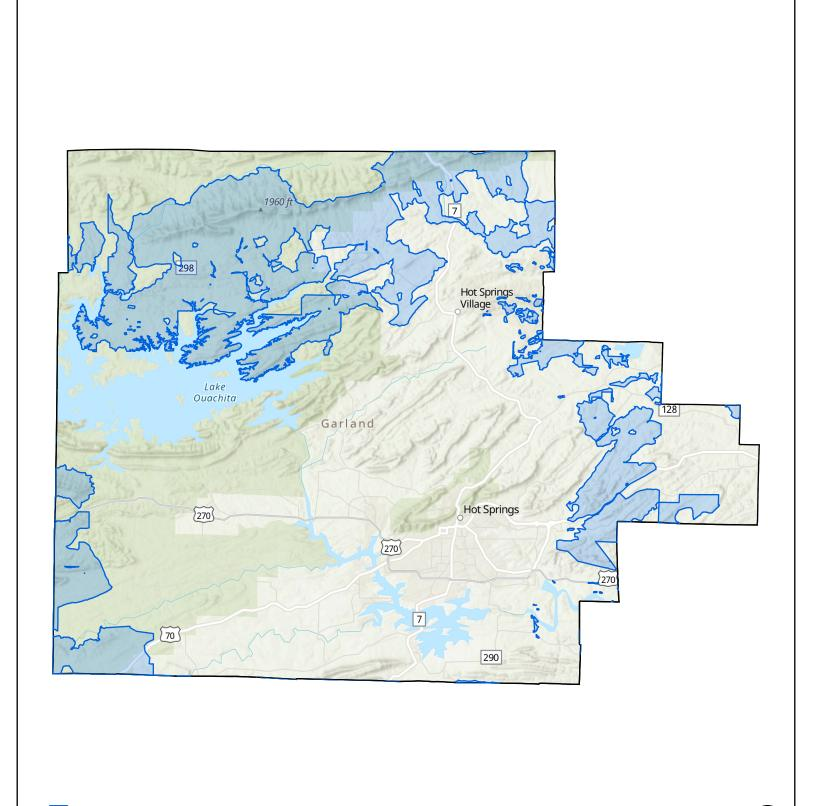
Total Cost of Project: **\$15,338,684.50**

Number of Households: 1,718

Grant Request Amount: \$11,504,013.40

Grant Cost per Household: \$6,696.17

Grant Request Percent of Total Project Cost: 75.00%



8 ■ Miles

6

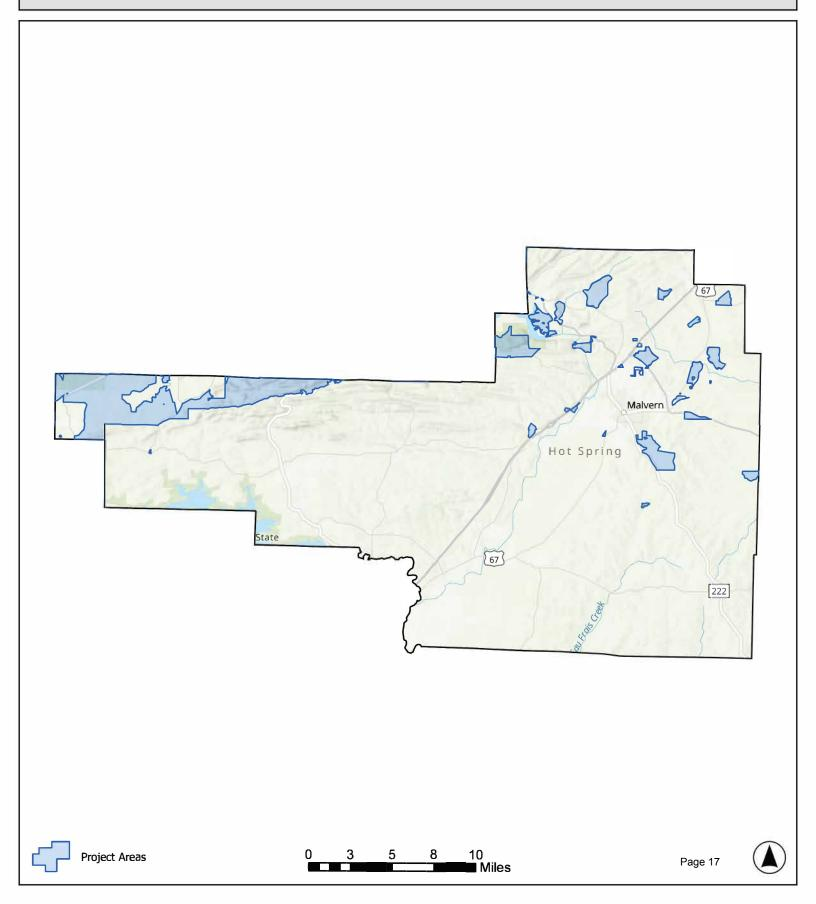
Project ID: Hot Spring

Top Applicant ISP: South Central Connect, LLC/Central Total Cost of Project: \$6,106,282.00 Arkansas Telephone Cooperative

Number of Households: 870

Grant Request Amount: **\$4,579,711.50**

Grant Cost per Household: \$5,264.04



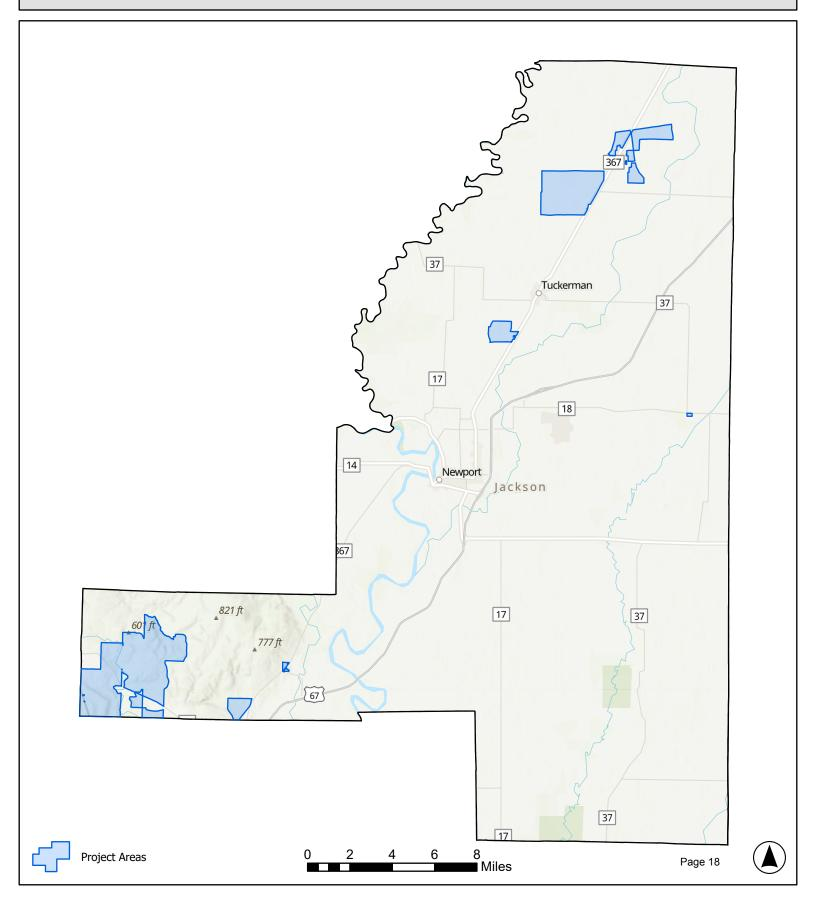
Top Applicant ISP: Farmers Rural Connect, Inc

Total Cost of Project: \$3,588,823.50

Number of Households: 249

Grant Request Amount: \$2,691,617.60

Grant Cost per Household: \$10,809.71



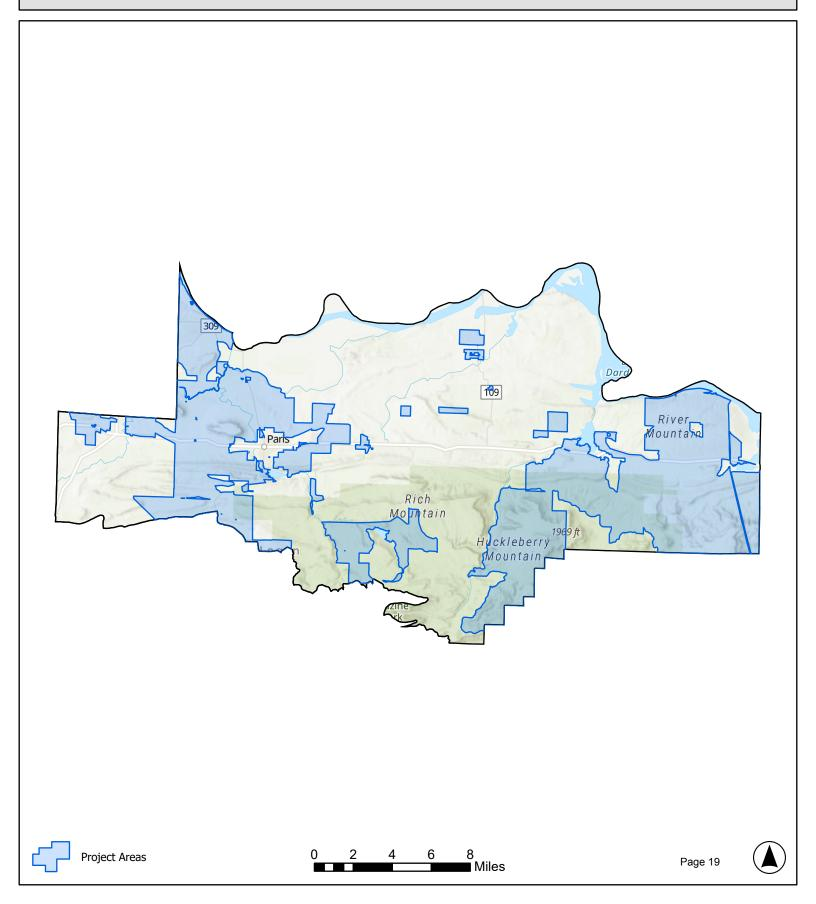
Project ID: Logan-A

Top Applicant ISP: Wave Rural Connect, LLC/CoxCom, Total Cost of Project: \$19,643,835.03 LLC

Number of Households: 1,714

Grant Request Amount: **\$14,252,451.37**

Grant Cost per Household: \$8,315.32



Project ID: Logan-B

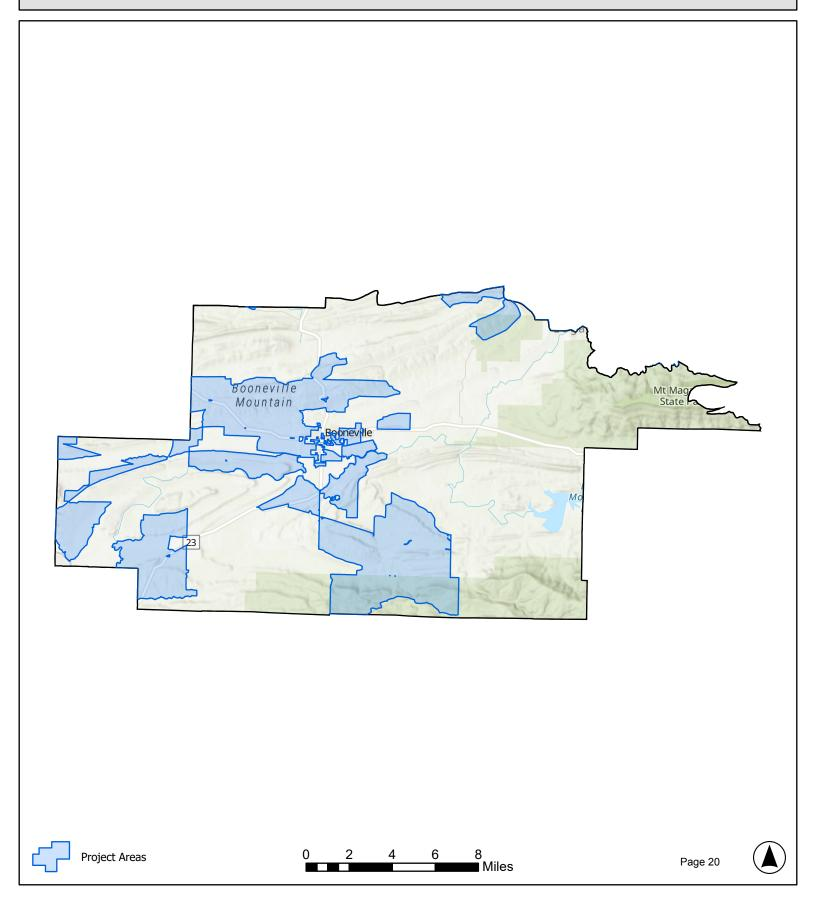
Top Applicant ISP: Wave Rural Connect, LLC

Total Cost of Project: \$13,957,257.20

Number of Households: 1,702

Grant Request Amount: \$9,000,000.00

Grant Cost per Household: \$5,287.90



Project ID: Lonoke

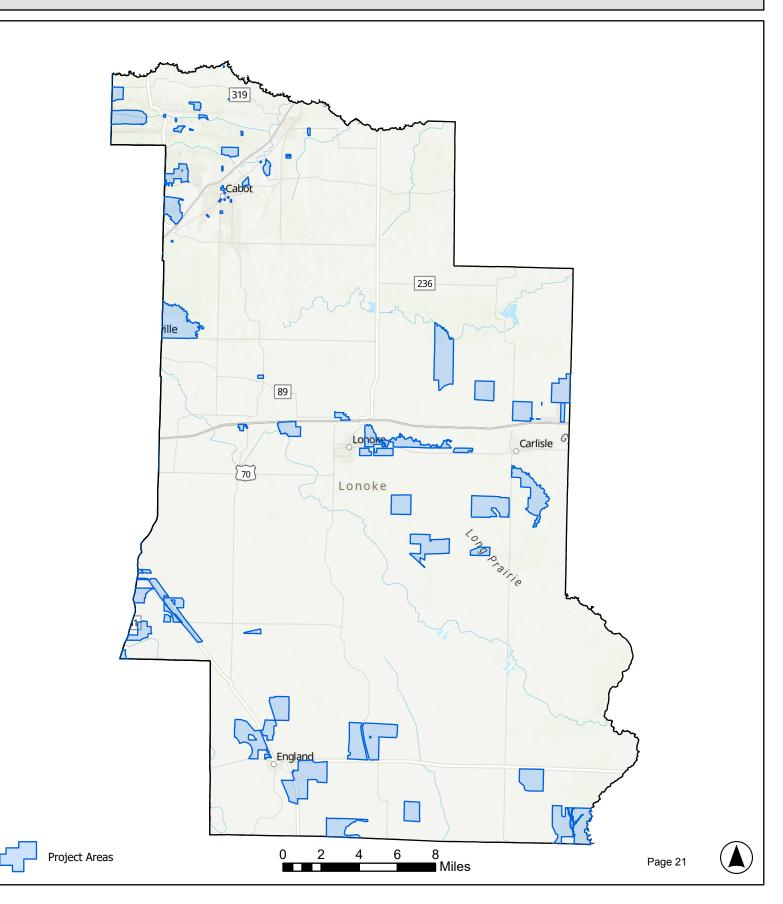
Top Applicant ISP: Connect2First Internet

Total Cost of Project: \$14,793,646.10

Number of Households: 876

Grant Request Amount: \$10,947,298.10

Grant Cost per Household: \$12,496.92



Project ID: Montgomery-A

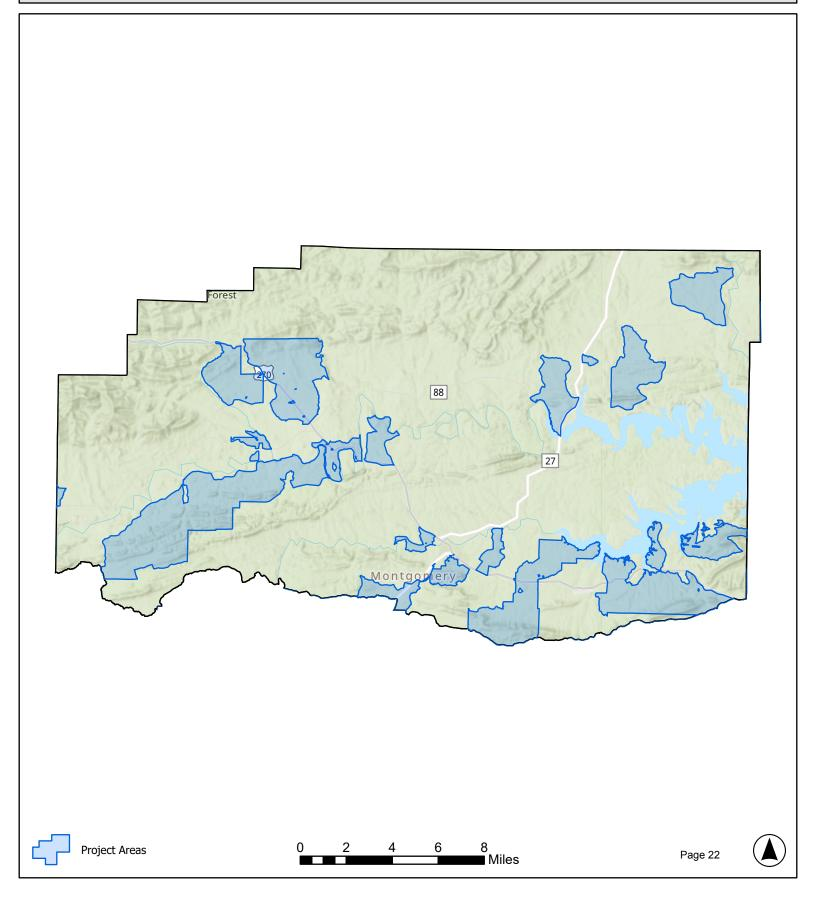
Top Applicant ISP: Four States Fiber

Total Cost of Project: \$14,678,882.09

Grant Request Amount: \$11,009,162.57

Number of Households: 1,082

Grant Cost per Household: **\$10,174.83**



Project ID: Montgomery-B

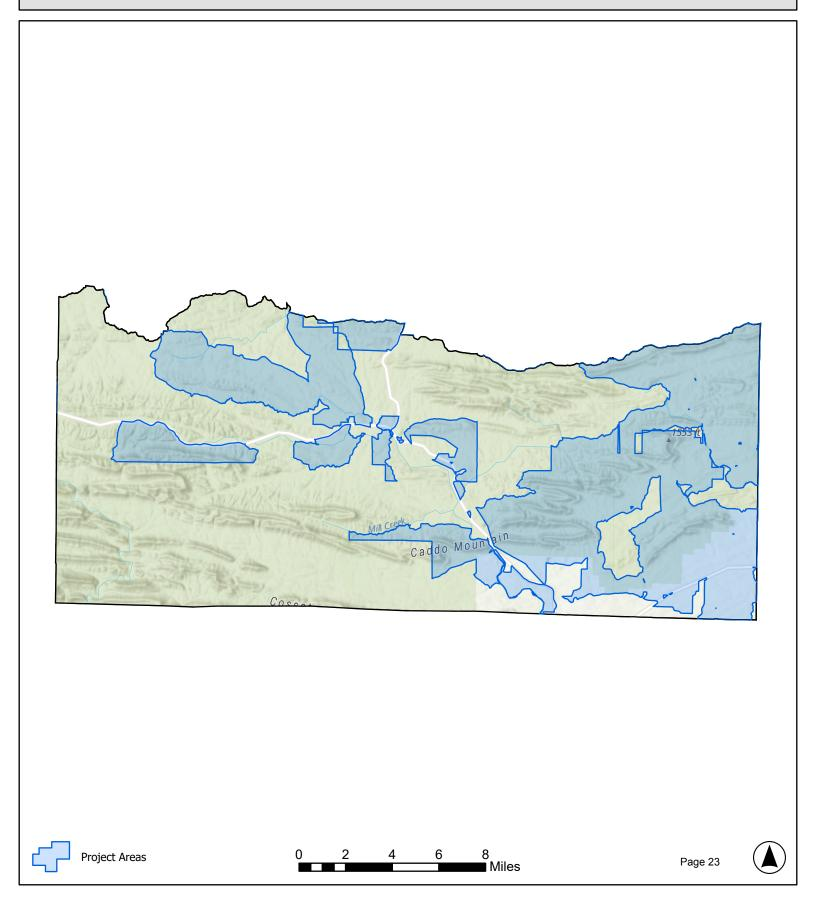
Top Applicant ISP: South Central Connect, LLC

Total Cost of Project: **\$11,621,606.40**

Number of Households: 839

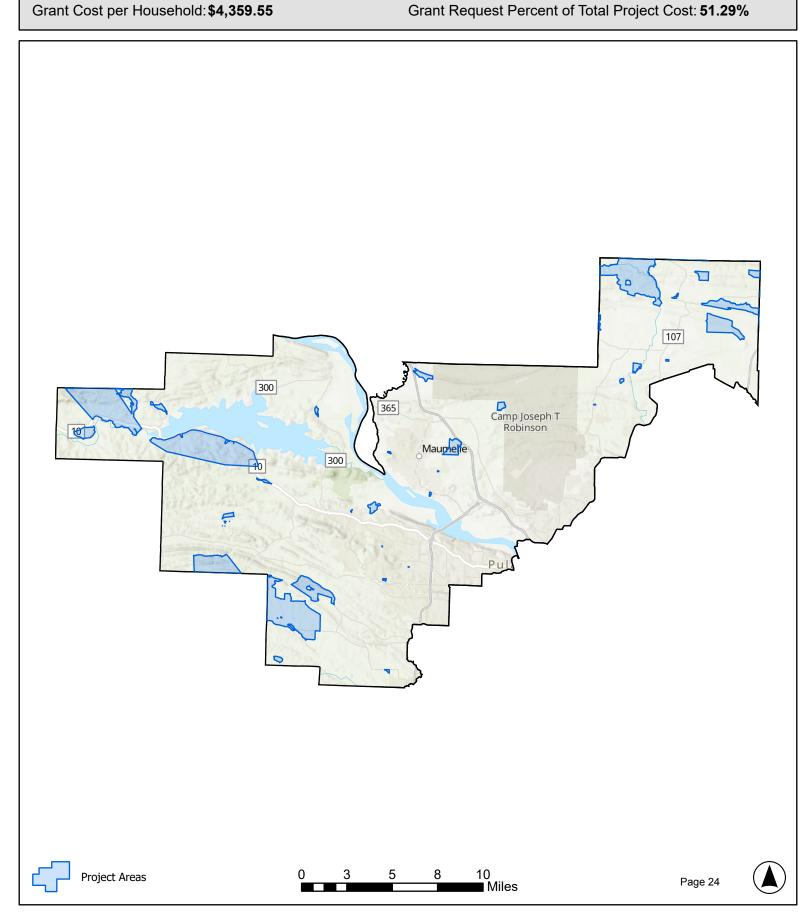
Grant Request Amount: \$8,716,204.80

Grant Cost per Household: \$10,388.80



Project ID: Pulaski-A

Top Applicant ISP: Comcast Cable Communications, LLC	Total Cost of Project: \$7,573,326.99
Number of Households: 891	Grant Request Amount: \$3,884,359.41



Project ID: Pulaski-B

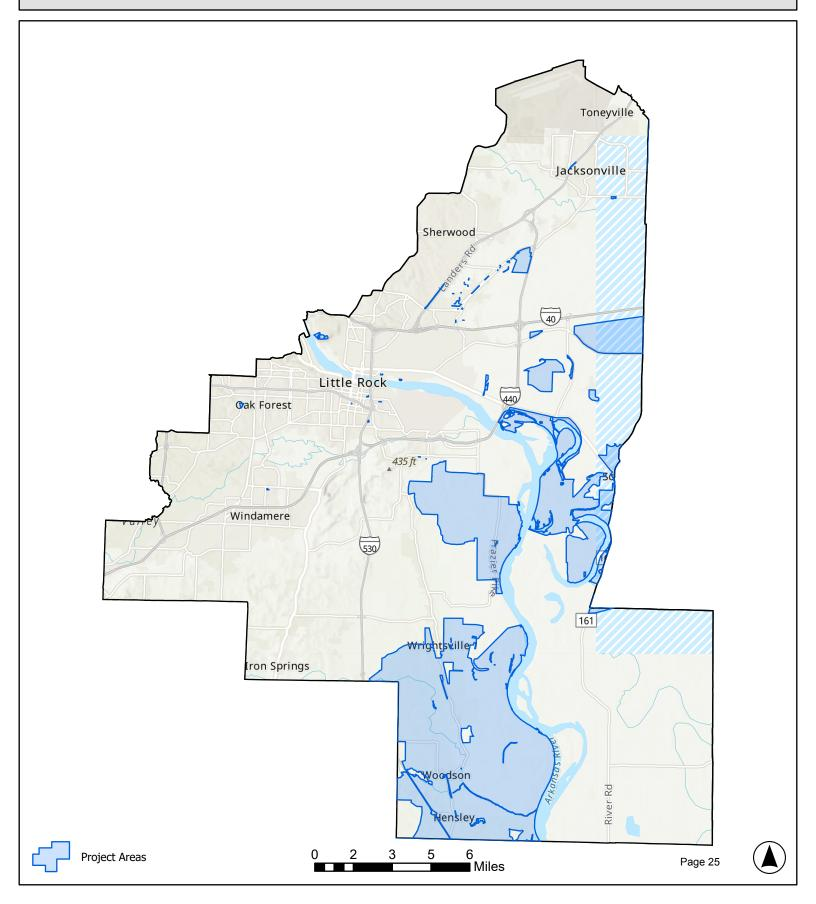
Top Applicant ISP: Comcast Cable Communications, LLC

Total Cost of Project: \$5,766,702.78

Number of Households: 1,333

Grant Request Amount: **\$1,574,886.53**

Grant Cost per Household: \$1,181.46

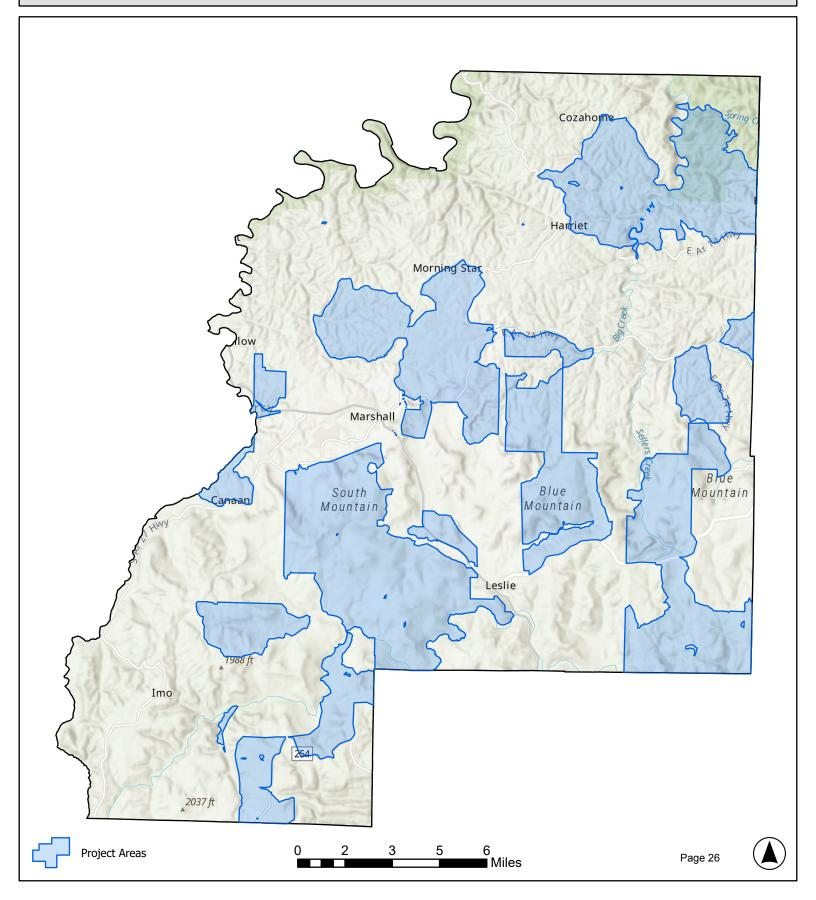


Project ID: Searcy-B

Top Applicant ISP: Petit Jean Electric Cooperative Corp Number of Households: 755 Total Cost of Project: \$8,182,903.16

Grant Request Amount: \$6,137,177.37

Grant Cost per Household: \$8,128.71



Project ID: StFrancis

Top Applicant ISP: Woodruff Electric Cooperative Corporation dba Enlightened Number of Households: 951

Total Cost of Project: **\$13,074,737.66**

Grant Request Amount: **\$9,675,305.90**

Grant Cost per Household: \$10,173.82

